

# Can students evaluate their own understanding?



Jessica Watkins Mazur Group AAPT summer meeting July 25, 2006



### Outline

Motivation

Methods

Results

Conclusion

#### Motivation

We thought... Clear lectures: good Confusion: bad

#### But,

Interactive teaching methods = more ?'s

#### "to wonder is to begin to understand"

#### Methods

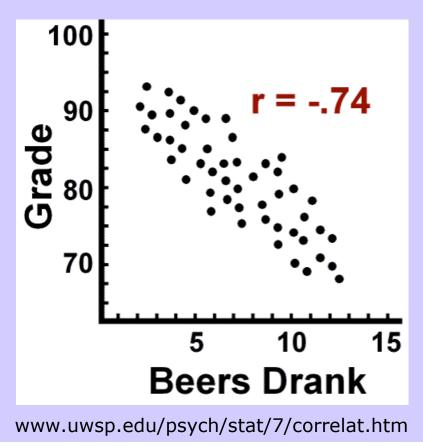
Use the following scale to rate your comprehension of the concept of \_\_\_\_\_

1 - I am totally lost (I really have no clue at all)
2 - I am pretty confused -- many things don't make sense to me
3 - Some aspects confuse me, but it's beginning to make sense
4 - I understand it mostly, but I still have some questions
5 - I think I have a solid grasp of the concept

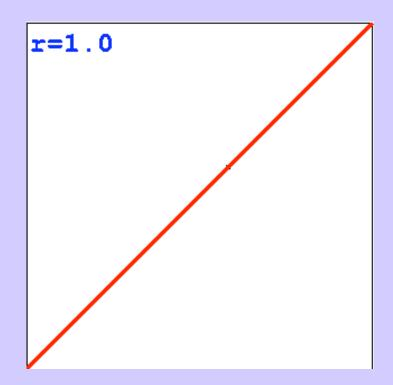
# Methods

- Students rate their understanding throughout the learning process
- 2x { Pre-class reading Lecture
  - - Tutorial
    - Homework
    - Exams
- Compare rating with understanding

• Indicates strength and direction of a linear relationship

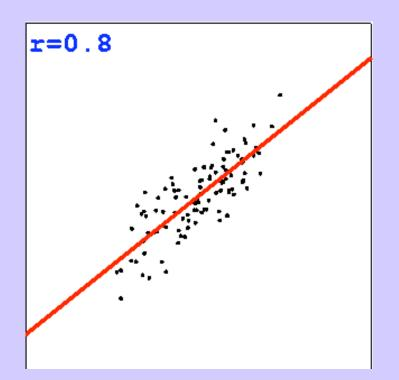


 Indicates strength and direction of a linear relationship

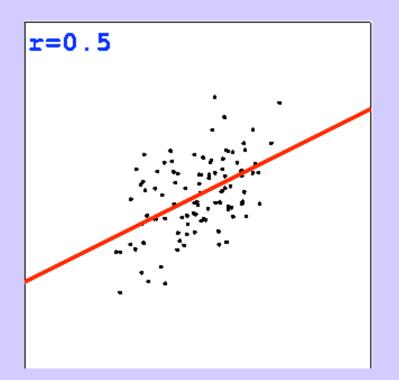


http://noppa5.pc.helsinki.fi/koe/corr/cor7.html

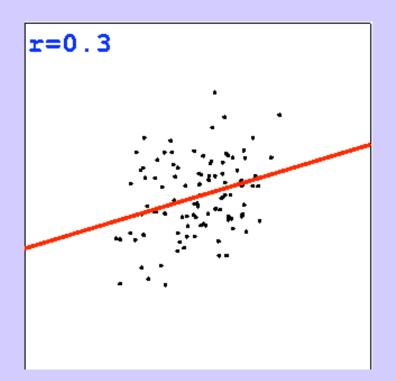
 Indicates strength and direction of a linear relationship



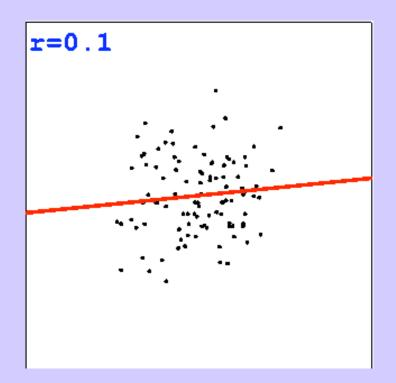
• Indicates strength and direction of a linear relationship




• Indicates strength and direction of a linear relationship

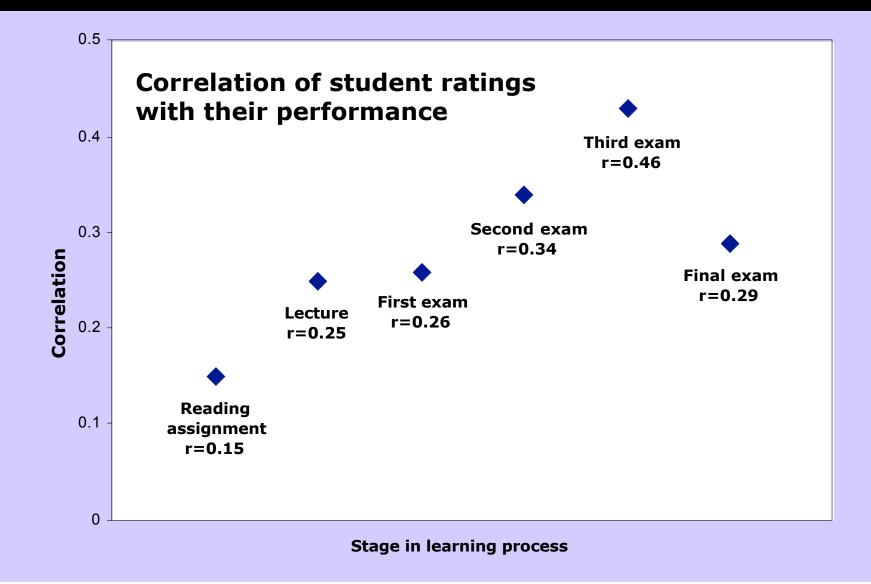


 Indicates strength and direction of a linear relationship





Stage in learning process



### Conclusion

Students are not good at evaluating their own understanding,

BUT, they get better with greater knowledge and more feedback!

### Thank you

Mercedes Lorenzo Jessica Rosenberg Martin Vogt Eric Mazur

mazur-www.harvard.edu

